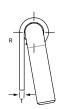
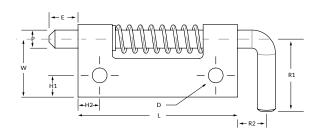


Spring Latch Series 718





PIN

	P	Pin Diameter	.375
*	Ε	Extension	1.00
*	R1	Handle Length	1.50
*	R2	Handle Extension	1.50

BODY

	L	Length	4.00
*	W	Width	1.50
	Т	Thickness	.080
*	H1	Hole Location	.620
*	H2	Hole Location	.750

MATERIAL

	Steel	Stainless	Aluminum
Designation	S	С	Α
Pin Type	12L14	303	SS
Body	1010	304	5052
Spring	302	302	302
C-Ring	PH15-7 MO	PH15-7 MO	PH15-7 MO

MODEL

R	Right Handed
L	Left Handed
U	Unassembled

POINT STYLE

Other styles available including long extensions 90° Cone Ball



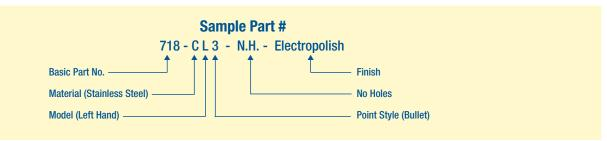




FINISH

Most commercial finishes are available including zinc plate on steel, passivate and electropolishing on stainless steel, and anodize on aluminum.

ORDERING INFORMATION



^{*}Designates dimensions that can be altered to meet your specifications.

